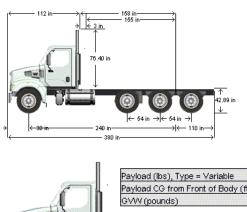
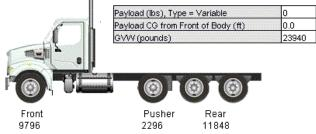
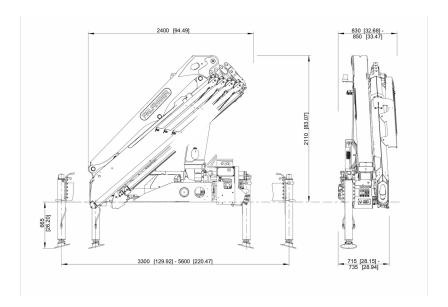
## **Attachment B**

## **Large Scale Truck Specifications/ Knuckle Boom Crane Specifications**

These are approxamate demensions of the truck that the equipment will be installed on.







For Knuckle Boom Crane Specs – please see the above diagrams.

The bidden item needs to be an accepted equivalent to these specs.

The crane needs a Max Lifting Moment up to 82,000 lbs., Max Lifting Capacity up to 12,000 lbs., and a Max Hydraulic Outreach of 39 feet.